

# TAXONOMICAL STUDY FOR THE SPECIES *VOLKAMERIA INERMIS* L. (LAMIACEAE)

#### Khansaa Rasheed Al-Joboury

Iraq Natural History Research Center and Museum, University of Baghdad, Baghdad, Iraq.

#### Abstract

Taxonomic studies for the species *Volkameria inermis* L. which grown in Iraq. The flowering plants are collected, preserved, identified and classified which belongs to the Lamiaceae family. Morphological and chemical characteristics and the flowering and fruiting period were studied in this article. The determining of five flavonoid compounds using high performance liquid chromatography (HPLC) and the results showed that the five flavonoid compounds which found in this species are: hispidulin, Apigenin, Scutellarein, oleanolic acid and clerodermic acid. The concentrations of the chlorophyll content also studied for the leaves.

Key words : Volkameria inermis L., Taxonomy, species, Lamiaceae, study.

## Introduction

Volkameria is the largest genus in the family Lamiaceae with about more than 300 species and varieties distributed in Africa and Asia, And about 20 species are native in the new world and many are cultivated as ornamentals (Manoharan et al., 2008). This genus belongs to a family of Lamiaceae. Volkameria broadly spread in subtropical as well as in tropical areas of this world. Numerous species of Volkameria genus exhibited its medicinal significance which described for several native schemes for drugs as well as for traditional medications. Múlgura et al., (2002) described that Volkameria genus is a valuable source for natural products such as bioactive compounds and antioxidants that are very advantageous to human health (Phillipson and Allorge, 2016). Volkameria inermis is an ever-popular shrub which originated inhabitation botanical gardens. In Thailand, this species has been successfully used in traditional medicines to treat various ailments such as skin disease. In India, the distillate that is obtained from its foliage is used in Avurvedic medicines to treat spasmodic fever (Shrivastava and Patel, 2007). Moreover, its squash of foliage, as well as its stocks, have been cast off for the treatment of venereal ailments and scrofulous illnesses. So the flavonoids are widely spread plant

secondary metabolites called C6–C3–C6 phenolics, that are classified for three groups, depending on the nature for the C3 fragment and the type of the heterocyclic ring. Flavonoids are a well-defined group for compounds which established physical and chemical characteristics. This especially counts to their absorption for ultraviolet (UV) radiation (Qureshi *et al.*, 2014).

## **Materials and Methods**

#### **Morphological studies**

In this study, samples were collected from Bagdad. So the identification was performed then morphological measurements are taken for all parts of the plant and recorded for using these features and result in the taxonomy for other similar plant. Identification were carried out by referring to Rueda (1993).

#### **Chemical studies**

The flavonoid compounds were detected of the leaves of this species by HPLC Chromatography analysis following the method of Harborne (1973).

## **Results and Discussion**

## Morphological studies

Variation in morphological features of this species


Kingdom	Plantae
Division	Angiosperms
Class	Asterids
Order	Lamiales
Family	Lamiaceae
Genus	Volkameria
Species	V. inermis

was studied after the Identification (table 1). **Table 1:** Systematic Classification of *Volkameria inermis* L.

Volkameria inermis L is erect bush, scrambling or scandent that can reach up to 3 m tall. The branches and branchlets are slender but the nodes are not annulated. The shape of the leaves are elliptical or lance-, about 3-10 X 1-4 cm, acute on the base, obtuse or acuminate on the apex, entire, glabrate above, and the petiole about 1-1.5 cm long. The cymes are axillaries and its 3-7flowered, solitary, opposite and about 5-10 cm long. The shape of the sepal is bell and the tube is 5 mm long, 5 toothed and its green. The petal slender tube, about 2-4 cm long. The stamens are long exerted pubescent on the base of filaments, reddish - purple and the fruiting green sepal, Style and ovary glabrous. These distinguishing characteristics can be used for putting the key to this species taxonomy Townsend and Guest (1980) reported about the importance of morphological study in plant taxo

Table 2: The flavonoids component of the species.

No.	Flavonoid Compounds	Retention time	Area
1	hispidulin	16.66	22.72
2	Apigenin	13.73	17.52
3	Scutellarein	12.55	19.53
4	oleanolic acid	15.92	26.81
5	clerodermic acid	11.42	19.63
		•	



**Fig. 1:** Morphological features of *Volkameria inermis* L. a: the species b: the leaves, c: the flower, d: the stamens, e: the flower, f: the fruits.

The detection for flavonoids with HPLC for the aerial parts of the species *Volkameria inermis* L. were found (Table 2). According to Sultana *et al.*, (2008) flavonoids are a class for naturally occurring plant secondary metabolites imparting protection for the reservoir. According to Proestos *et al.*, (2006) that they are

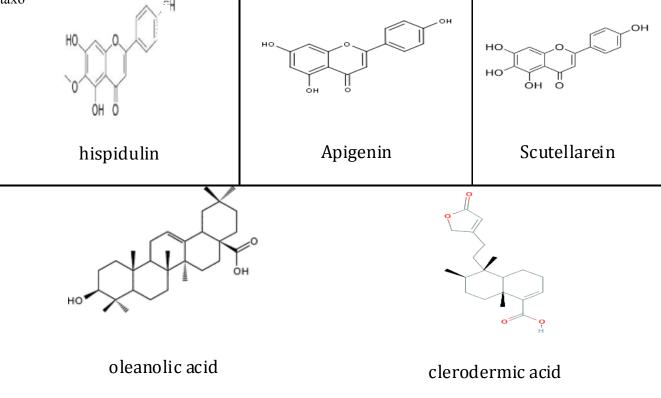
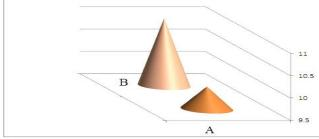
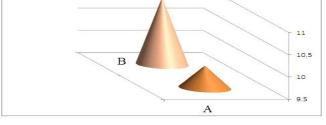
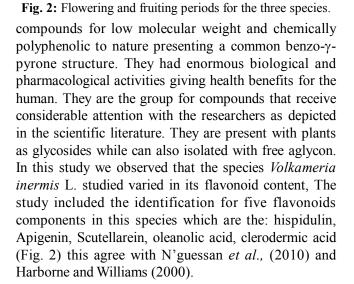


Fig. 2: The structure of the investigated flavonoid.







Differences in the flowering and fruiting period were observed in this study species (Fig. 2). We found that the period of flowering was in October and the period of fruiting was in November, Our results identical to that found by Townsend Guest (1980).

#### References

- Harborne, B. (1973). Phytochemical methods. Aguide to modern techniques of plant analysis-London, New York, Chapman and Hall, 278.
- Harborne, J. and A. Williams (2000). Advances in flavonoid research since 1992. Phytochemistry, 55: 481-504.

- Manoharan, S.H., K. Kavitha, S. Balakrishnan and K. Rajalingam (2008). Clerodendrum inerme protects cellular integrity during 7, 12-dimethylbenz[a]-anthracene induced hamster buccal pouch carcinogenesis. Afr. J. Trad., 5(2): 213-22.
- Múlgura, M.E., S. Martínez, S. Atkins and A.D. Rotman (2002). Morfología de las inflorescencias en Verbenaceae-Verbenoideae II: Tribu Lantaneae Darwiniana, 40: 1–15.
- N'guessan, K., G. Zirihi and A. Mea (2010). Hypotensive effect of aqueous extract of Clerodendrum inerme leaves on the arterial pressure of rabbits. Int. J. Pharm. Biomed. Res., 1(2): 73-77.
- Phillipson, P.B. and L. Allorge (2016). A remarkable new species of Clerodendrum L. (Lamiaceae) from Madagascar. Candollea, 17: 117-126.
- Proestos, C., D. Sereli and M. Komaitis (2006). Determination of phenolic compounds in aromatic plants by RP-HPLC and GC-MS. Food Chemistry, 95(1): 44-52.
- Qureshi, M., G. Stecher and G. Bonn (2014). Determination of total polyphenolic compounds and flavonoids in Juglans regia leaves. Pakistan Journal of Pharmaceutical Sciences, 27(4): 865-869.
- Rueda, R.M. (1993). The genus Clerodendrum (Verbenaceae) in Mesoamerica. Ann. Missouri Bot. Gard., 80: 870-890.
- Shrivastava, N. and T. Patel (2007). Clerodendrum and Healthcare: An Overview. Med. Aromat. Pl Sci. Biotechnol., 1(1): 142-150. Townsend, C. and E. Guest (1980). Flora of Iraqi. Vol. 4. Ministry of Agriculture and Agarain reform. Baghdad. Iraqi.
- Sultana, T., G. Stecher and R. Mayer (2008). Quality assessment and quantitative analysis of flavonoids from tea samples of different origins by HPLC-DAD-ESI-MS. Journal of Agricultural and Food Chemistry, 56(10): 3444–3453.
- Townsend, C. and E. Guest (1974). Flora of Iraqi. Vol.3. Ministry of Agriculture and Agarain reform. Baghdad. Iraqi.
- Yuan, Y., D.A. Mabberley and R.G. Steane (2010). Further disintegration and redefinition of Clerodendrum (Lamiaceae) : implications for the understanding of the evolution of an intriguing breeding strategy. Taxon., 59: 125-133.